

Summary of fund objective

The Fund aims to achieve long-term capital growth from a global portfolio of investments in companies predominantly engaged in the design, production or distribution of products and services related to the discretionary consumer needs of individuals. For the full objectives and investment policy please consult the current prospectus.

Key facts





Ido Cohen Managed fund since May 2011

Juan Hartsfield Managed fund since January 2009

Share class launch 03 October 1994

Original fund launch 03 October 1994

Legal status

Luxembourg SICAV with UCITS status

Share class currency

USD

Share class type

Accumulation

Fund size USD 2.22 bn

Reference Benchmark

MSCI World Consumer Discretionary Index (Net Total Return)

Bloomberg code INVPGLI LX

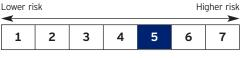
ISIN code

LU0052864419

Settlement date Trade Date + 3 Days

Morningstar Rating™

**
Risk Indicator 1



Invesco Global Consumer Trends Fund

A-Acc Shares

31 May 2024

This marketing communication is for Professional investors in Continental European countries as defined in the important information section, Cyprus, Malta, Jersey and Guernsey. Investors should read the legal documents prior to investing. This document may also be used by financial intermediaries in the United States as defined in the important information section.

Investment risks

For complete information on risks, refer to the legal documents. The value of investments and any income will fluctuate (this may partly be the result of exchange rate fluctuations) and investors may not get back the full amount invested. As this fund is invested in a particular sector, you should be prepared to accept greater fluctuations in the value of the fund than for a fund with a broader investment mandate.

Fund Strategy

An active, multi-cap global fund focused on capturing consumer trends driven by changes in standards of living, demographics and connectivity. The investment team employs a three-pillar approach to the investment process: 1) research-driven security selection applied through fundamental analysis, valuation and timeliness; 2) portfolio construction determined by consistent diversification practices and strict sell disciplines; 3) risk management and analysis of external thematic factors integrated at every stage of the investment process.

Past performance does not predict future returns. The performance period shown here starts on the last day of the first indicated month and ends on the last day of the last indicated month.



Cumulative performance*						
in %	YTD	YTQ	1 month	1 year	3 years	5 years
Fund	1.89	5.79	1.07	12.32	-39.32	16.93
Benchmark	1.97	6.78	0.40	18.14	0.41	70.71

Calendar year performance*							
in %	2019	2020	2021	2022	2023		
Fund	25.51	60.85	-8.03	-44.97	25.75		
Benchmark	26.57	36.62	17.93	-33.36	35.05		

Benchmark			26.57		36.62	17	.93	-33.3	6	35.05
Standardise	d rolling	12 m	onth j	perforr	nance	*				
	05.14	05.15	05.16	05.17	05.18	05.19	05.20	05.21	05.22	05.23

in % 05.15 05.18 05.19 05.20 05.23 05.16 05.17 05.21 05.22 05.24 Fund 9.41 0.93 29.87 19.27 -7.03 13.97 69.08 -40.61 -9.03 12.32 Benchmark 12.95 -3.45 16.96 15.57 -1.11 11.77 52.11 -17.11 2.54 18.14

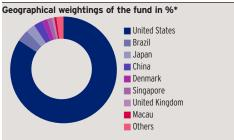
The performance data shown does not take account of the commissions and costs incurred on the issue and redemption of units. Returns may increase or decrease as a result of currency fluctuations. The investment concerns the acquisition of units in an actively managed fund and not in a given underlying asset.

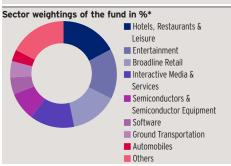
Invesco Global Consumer Trends Fund

A-Acc Shares

31 May 2024

Holdings and active weights*	(total hold	lings: 54)			
Top 10 holdings	%	Top 10 overweight	+	Top 10 underweight	-
Amazon	10.0	Meta Platforms 'A'	6.9	Amazon	14.8
Meta Platforms 'A'	6.9	Microsoft	5.2	Home Depot	5.0
Microsoft	5.2	Nvidia	4.8	Tesla	4.3
Nvidia	4.8	Netflix	4.2	Toyota Motor	3.5
DraftKings	4.3	Alphabet 'A'	4.2	LVMH Moet Hennessy Louis Vuitton	3.3
Netflix	4.2	DraftKings	4.1	McDonalds	2.8
Alphabet 'A'	4.2	Advanced Micro Devices	3.8	XLT	1.8
Advanced Micro Devices	3.8	Uber Technologies	3.1	Nike 'B'	1.7
MercadoLibre	3.6	Sweetgreen 'A'	2.9	Sony	1.5
Tesla	3.4	MercadoLibre	2.4	Starbucks	1.4





NAV and fees	
Current NAV USD 62.45	
12 month price high USD 65.48 (26/03/2024)	
12 month price low USD 51.17 (30/10/2023)	
Minimum investment ² USD 1,500	
Entry charge Up to 5.00%	
Annual management fee	

Ongoing charges ³ 1.87%

in %	Fund	Bench mark
United States	84.3	68.7
Brazil	3.6	1.2
Japan	2.8	10.7
China	2.7	0.0
Denmark	1.6	0.2
Singapore	1.4	0.1
United Kingdom	0.7	2.1
Macau	0.7	0.2
Others	21	16.8

Geographical weightings*

Financial characteristics*

in %	Fund	Bench mark
United States	84.3	68.7
Brazil	3.6	1.2
Japan	2.8	10.7
China	2.7	0.0
Denmark	1.6	0.2
Singapore	1.4	0.1
United Kingdom	0.7	2.1
Macau	0.7	0.2
Others	2.1	16.8

Fund	Bench mark	in %	Fund
84.3	68.7	Hotels, Restaurants &	17.2
3.6	1.2	Leisure	
2.8	10.7	Entertainment	15.2
2.7	0.0	Broadline Retail	14.3
1.6	0.2	Interactive Media & Services	13.5
1.4	0.1	Semiconductors &	8.6
0.7	2.1	Semiconductor Equipment	
0.7	0.2	Software	5.2
2.1	16.8	Ground Transportation	4.9
2.1	10.0	Automobiles	3.5
		Others	17.4

Sector weightings*

Average weighted market capitalisation	USD 718.13 bn
Median market capitalisation	USD 23.91 bn

3 year characteristics**	
Alpha	-16 20
Reta	0.89
Correlation	0.88
Information ratio	-1.37
Sharpe ratio	-0.79
Tracking error in %	11.27
Volatility in %	22.95

For detailed information about the 3 year characteristics please see http://assets.invescohub.com/invescoeu/glossary.pdf.

Bench

mark

18.1

0.0

29.0

0.0

0.0

0.0

0.0

18.5

34.4

Invesco Global Consumer Trends Fund

A-Acc Shares
31 May 2024

Important Information

¹The Risk Indicator is subject to change and is correct based on the data available at the time of publication.

²The minimum investment amounts are: USD 1,500 / EUR 1,000 / GBP 1,000 / CHF 1,500 / SEK 10,000. Please contact us or refer to the most up to date Prospectus for details of minimum investment amounts in other currencies.

³The Ongoing Charges figure includes the annual management fee and other administrative or operating costs. It is a percentage of the value of your investment per year. This is an estimate based on actual costs over the last year. It excludes portfolio transaction costs except in the case of an entry or exit charge paid by the Fund when buying or selling shares/units in another fund.

This marketing communication is exclusively for use by Professional investors in Continental Europe, Cyprus, Malta, Jersey and Guernsey. This communication may also be used by financial intermediaries in the United States as defined below. It is not intended for and should not be distributed to the public. For the purpose of the distribution of this document, Continental Europe is defined as Austria, Belgium, Switzerland, Croatia, Czech Republic, Germany, Denmark, Spain ,Finland, France, Greece, Hungary, Italy, Luxembourg, Netherlands, Norway, Portugal, Sweden, Slovakia. By accepting this material, you consent to communicate with us in English, unless you inform us otherwise. Data as at 31 May 2024, unless otherwise stated

This is marketing material and not financial advice. It is not intended as a recommendation to buy or sell any particular asset class, security or strategy. Regulatory requirements that require impartiality of investment/investment strategy recommendations are therefore not applicable nor are any prohibitions to trade before publication. Views and opinions are based on current market conditions and are subject to change. Any scheme provided by the Cyprus regulatory system, for the protection of retail clients, does not apply to offshore investments. Compensation under any such scheme will not be available. The Invesco Global Consumer Trends Fund is subject to the provisions of the European Directive 2009/65/EC. For information on our funds and the relevant risks, refer to the Key Information Documents/Key Investor Information Documents (local languages) and Prospectus (English, French, German, Spanish, Italian), and the financial reports, available from www.invesco.eu. A summary of investor rights is available in English from www.invescomanagementcompany.lu. The management company may terminate marketing arrangements. Not all share classes of this fund may be available for public sale in all jurisdictions and not all share classes are the same nor do they necessarily suit every investor.

© 2024 Morningstar. All rights reserved. The information contained herein: (1) is proprietary to Morningstar and/or its content providers; (2) may not be copied or distributed; and (3) is not warranted to be accurate, complete or timely. Neither Morningstar nor its content providers are responsible for any damages or losses arising from any use of this information.

Issued by Invesco Management S.A., President Building, 37A Avenue JF Kennedy, L-1855 Luxembourg, regulated by the Commission de Surveillance du Secteur Financier, Luxembourg. Portugal: The issuer is authorized to provide financial services in Portugal and is regulated by the Commission de Surveillance du Secteur Financier, Luxembourg. Jersey: Consent under the Control of Borrowing (Jersey) Order 1958 (the "COBO Order") has not been obtained for the circulation of this document. The offer that is the subject of this document may only be made in Jersey where it is valid in the United Kingdom. In Guernsey the fund can only be promoted to Professional Clients. Switzerland: Issued in Switzerland by Invesco Asset Management (Schweiz) AG, who act as representative for the funds distributed in Switzerland. Paying agent in Switzerland: BNP PARIBAS, Paris, Zurich Branch, Selnaustrasse 16 8002 Zürich. The Prospectus, Key Information Document, and financial reports may be obtained free of charge from the Representative. The funds are domiciled in Luxembourg. **Dubai:** Issued for Professional Clients only by Invesco Asset Management Limited, Index Tower Level 6 - Unit 616, P.O. Box 506599, Al Mustaqbal Street, DIFC, Dubai, United Arab Emirates. Regulated by the Dubai Financial Services Authority. **Additional information for financial intermediaries in the United States:** This document is intended for distribution to US financial intermediaries for informational purposes and in relation to their activities with offshore clients only. The Funds are not registered under any US securities law, and may not be offered or sold directly or indirectly in the US, its territories or possessions, nor to any US persons, citizens or residents. The Fund must not be marketed on US soil. Issued in the US by Invesco Distributors, Inc., 11 Greenway Plaza, Suite 1000, Houston, Texas 77046, USA. Invesco Distributors, Inc. is the appointed US sub-distributor of the Invesco Funds SICAV. All entities are indirect, wholly owned subsidiaries of Inves

Invesco Global Consumer Trends Fund

A-Acc Shares

31 May 2024

SFDR (Sustainable Finance Disclosure Regulation)

The Fund complies with Article 8 with respect to the EU's Sustainable Finance Disclosure Regulation*. As such, the fund promotes, among other characteristics, environmental or social characteristics or a combination of those characteristics. In addition, the companies in which the fund invests follow good governance practices. *Regulation (EU) 2019/2088 on sustainability - related disclosures in the financial services sector.

Exclusion Framework

The Fund embeds an exclusionary framework to specific activities based on UN Global Compact, severe governmental sanctions, revenue thresholds for certain activities linked to environmental and/or social criteria, as well as ensuring that companies follow good governance practices. The list of activities and their thresholds are listed below. For further details on the exclusion framework and characteristics applied by the fund please refer to the website of the manager https://www.invescomanagementcompany.lu:

UN Global Compact	- Non-Compliant
Country sanctions	- Sanctioned investments are prohibited*
Controversial weapons	- 0% of revenue including companies involved in the manufacture of nuclear warheads or whole nuclear missiles outside of the Non-Proliferation Treaty (NPT)
Coal	- Thermal Coal extraction: >=5% of revenue - Thermal Coal Power Generation: >=10% of revenue
Unconventional oil & gas	- >= 5% of revenue on each of the following: Artic oil & gas exploration; Oil sands extraction; Shale energy extraction;
Tobacco	Tobacco Products production: >=5% of revenueTobacco related products and services: >=5% of revenue
Others	- Recreational cannabis: >=5% of revenue
Good governance	- Ensure that companies follow good governance practices in the areas of sound management structures, employee relations, remuneration and tax compliance
Military Contracting	- Military Contracting Overall >=10%

*At Invesco we continuously monitor any applicable sanctions, including those imposed by the UN/US/EU and UK. These sanctions may preclude investments in the securities of various governments/regimes/entities and as such will be included in our compliance guidelines and workflows (designed to ensure compliance with such sanctions). The wording of international sanctions is something that we pay particular attention to as there are occasions where sanctions can exist in limited form, for example allowing investments in the secondary market. In addition to sanctions targeting entire countries, there are other thematic regimes, which may focus for example on human rights, cyber attacks, terrorist financing and corruption, which may apply to both individuals and/or entities/corporations.

Any investment decision should take into account all the characteristics of the fund as described in the legal documents. For sustainability related aspects, please refer to: https://www.invescomanagementcompany.lu/lux-manco/literature.

Invesco's Commitment to ESG

Invesco has an investment-led ESG approach. We provide a comprehensive range of ESG-focused capabilities that enable clients to express their values through investing. We also integrate financially material ESG considerations across our investment platform, taking into account critical factors that help us deliver strong outcomes to clients.